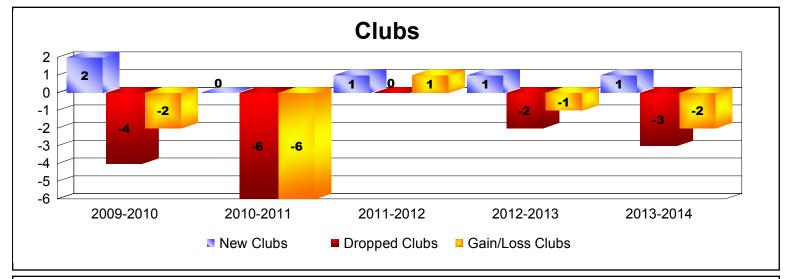
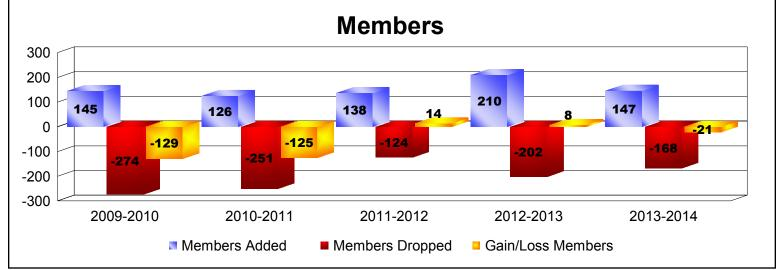
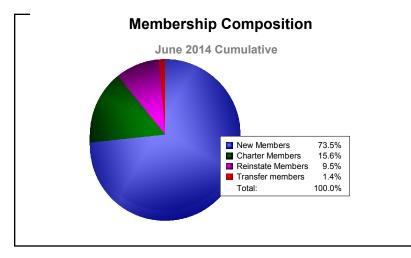
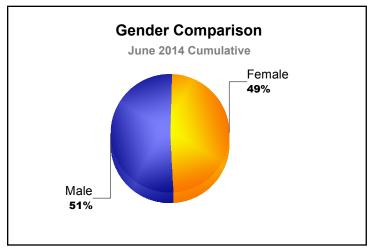
District 310 A1 As of June 2014 Cumulative

Year	New Clubs	Dropped Clubs	Gain/ Loss Clubs	New Members	Charter Members	Reinstate Members	Transfer Members	Total Member Added	Total Members Dropped	Gain/ Loss Members
2009-2010	2	-4	-2	79	44	20	2	145	-274	-129
2010-2011	0	-6	-6	71	0	52	3	126	-251	-125
2011-2012	1	0	1	87	22	28	1	138	-124	14
2012-2013	1	-2	-1	119	20	70	1	210	-202	8
2013-2014	1	-3	-2	108	23	14	2	147	-168	-21
Average	1	-3	-2	93	22	37	2	153	-204	-51









MBR0065 Page 1 of 1 9/2/2014 12:32:56PM